

22-23 Climate Survey for Campus-based Staff

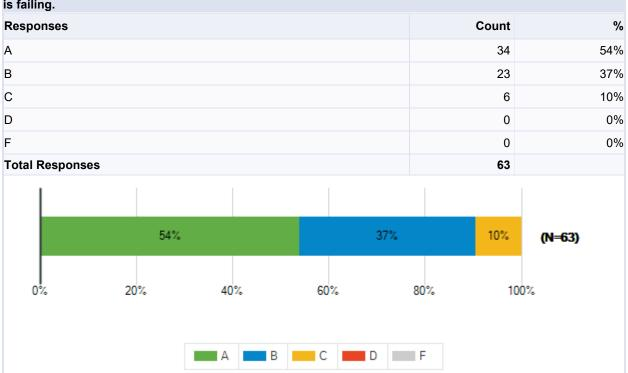
Survey Results

Culver Elementary

Lamar Consolidated ISD February 1 - 22, 2023



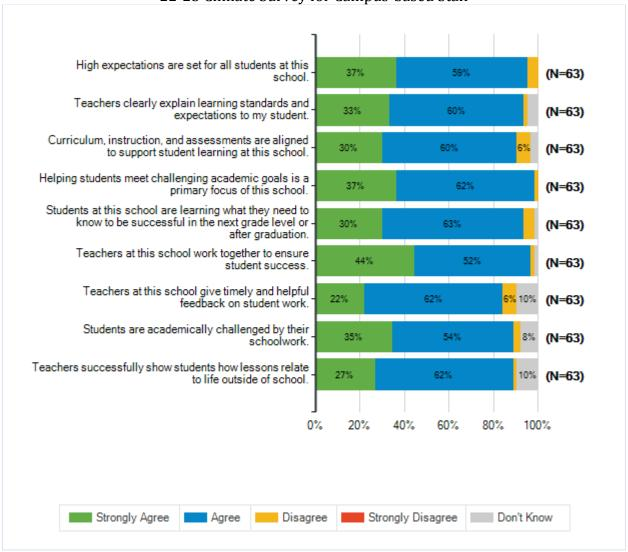
Students receive grades of A, B, C, D or F to report the quality of their work. What grade would you give the overall quality of the education at your school? On this scale, A represents outstanding, C is average and F is failing.



How strongly do you agree or disagree with each of the following statements?

Below are statements about the quality of education your students receive at this school. As you respond, please think about your experiences this school year.

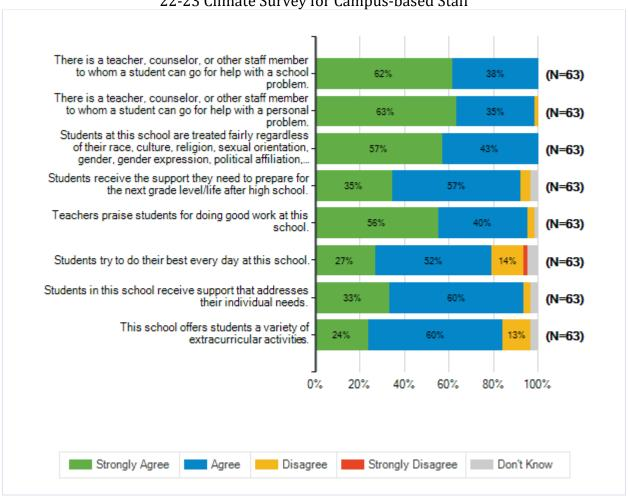
		Strongly Agree	Agree	Disagree	Strongly Disagree	Don't Know	Total Responses
	High expectations are set for	23	37	3	0	0	
(a)	High expectations are set for all students at this school.	37%	59%	5%	0%	0%	63
	Teachers clearly explain	21	38	1	0	3	
(b)	learning standards and expectations to my student.	33%	60%	2%	0%	5%	63
	Curriculum, instruction, and assessments are aligned to	19	38	4	0	2	
(c)	support student learning at this school.	30%	60%	6%	0%	3%	63
	Helping students meet	23	39	1	0	0	
(d)	challenging academic goals is a primary focus of this school.	37%	62%	2%	0%	0%	63
	Students at this school are learning what they need to	19	40	3	0	1	
(e)	know to be successful in the next grade level or after graduation.	30%	63%	5%	0%	2%	63
	Teachers at this school work	28	33	1	0	1	
(f)	together to ensure student success.	44%	52%	2%	0%	2%	63
	Teachers at this school give	14	39	4	0	6	
(g)	timely and helpful feedback on student work.	22%	62%	6%	0%	10%	63
	Students are academically	22	34	2	0	5	
(h)	challenged by their schoolwork.	35%	54%	3%	0%	8%	63
	Teachers successfully show	17	39	1	0	6	
(i)	students how lessons relate to life outside of school.	27%	62%	2%	0%	10%	63



How strongly do you agree or disagree with each of the following statements?

Below are statements about the support students receive at school. As you respond, please think about your experiences this school year.

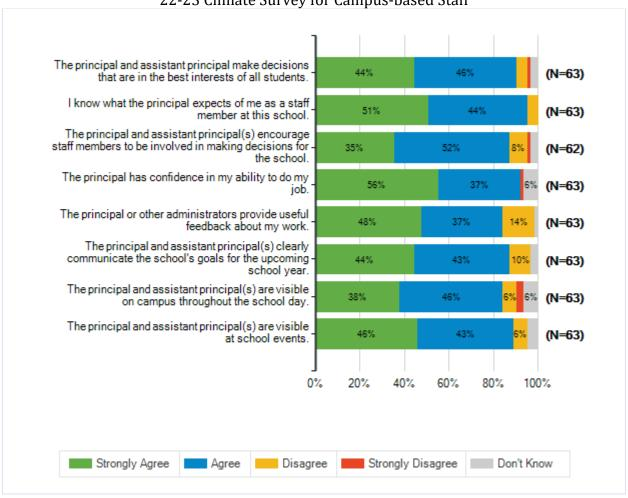
		Strongly Agree	Agree	Disagree	Strongly Disagree	Don't Know	Total Responses
	There is a teacher, counselor, or other staff member to	39	24	0	0	0	
(a)	whom a student can go for help with a school problem.	62%	38%	0%	0%	0%	63
	There is a teacher, counselor, or other staff member to	40	22	1	0	0	
(b)	whom a student can go for help with a personal problem.	63%	35%	2%	0%	0%	63
	Students at this school are treated fairly regardless of their race, culture, religion,	36	27	0	0	0	
(c)) sexual orientation, gender, gender expression, political affiliation, physical appearance or ability.	57%	43%	0%	0%	0%	63
	Students receive the support they need to prepare for the next grade level/life after high school.	22	36	3	0	2	
(d)		35%	57%	5%	0%	3%	63
	Teachers praise students for	35	25	2	0	1	
(e)	doing good work at this school.	56%	40%	3%	0%	2%	63
	Chiralo into time to allo the similar and	17	33	9	1	3	
(f)	Students try to do their best every day at this school.	27%	52%	14%	2%	5%	63
	Students in this school	21	38	2	0	2	
(g)	receive support that addresses their individual needs.	33%	60%	3%	0%	3%	63
	This school offers students a	15	38	8	0	2	
(h)	variety of extracurricular activities.	24%	60%	13%	0%	3%	63

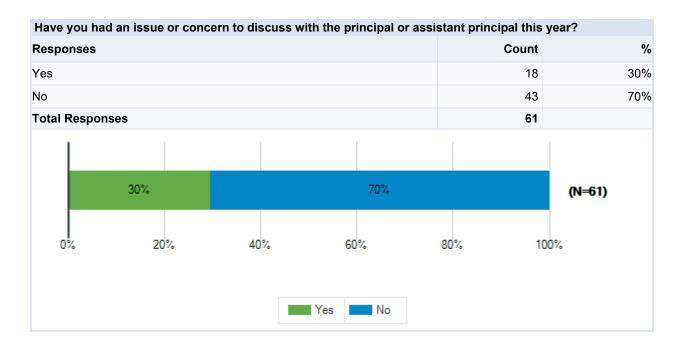


How strongly do you agree or disagree with each of the following statements?

Below are statements related to your school's leadership. As you respond, please think about your experiences this school year.

		Strongly Agree	Agree	Disagree	Strongly Disagree	Don't Know	Total Responses
	The principal and assistant principal make decisions that	28	29	3	1	2	
(a)		44%	46%	5%	2%	3%	63
	I know what the principal	32	28	3	0	0	
(b)	expects of me as a staff member at this school.	51%	44%	5%	0%	0%	63
	The principal and assistant principal(s) encourage staff	22	32	5	1	2	
(c)	 members to be involved in making decisions for the school. 	35%	52%	8%	2%	3%	62
	The principal has confidence	35	23	0	1	4	
(d)	in my ability to do my job.	56%	37%	0%	2%	6%	63
	The principal or other	30	23	9	0	1	
(e)	administrators provide useful feedback about my work.	48%	37%	14%	0%	2%	63
	The principal and assistant principal(s) clearly	28	27	6	0	2	
(f)	communicate the school's goals for the upcoming school year.	44%	43%	10%	0%	3%	63
	The principal and assistant	24	29	4	2	4	
(g)) principal(s) are visible on campus throughout the school day.	38%	46%	6%	3%	6%	63
	The principal and assistant	29	27	4	0	3	
(h)	principal(s) are visible at school events.	46%	43%	6%	0%	5%	63





nbsp						
hen you have had an issue or	concern to	discuss with	h a school ad	ministrator		
	Strongly Agree	Agree	Disagree	Strongly Disagree	Don't Know	Total Responses
ha ar aha waa ayailahla ta	9	8	1	0	0	
talk to you.	50%	44%	6%	0%	0%	18
he or she was courteous	9	8	1	0	0	
and listened to your concerns.	50%	44%	6%	0%	0%	18
he or she responded to	9	6	3	0	0	
your concerns in a professional manner.	50%	33%	17%	0%	0%	18
he or she received your	7	7	3	1	0	
concerns.	39%	39%	17%	6%	0%	18
he or she wa	is available to	talk to you	50%	44	4% 6% (N=18)
he orshe wa	s available to	o talk to you	50%	44	4% 6% (N=18)
he or she was courte	eous and liste	ened to your concerns.	50%	44	4% <mark>6%</mark> (N=18)
he or she respond	ded to your co professio	oncerns in a onal manner.	50%	33%	17% (N=18)
he or she	resolved yo	ur concerns	39%	39%	17% 6% (N=18)
]				
		0%	20% 4	10% 60%	80% 100%	•
	he or she was available to talk to you. he or she was courteous and listened to your concerns. he or she responded to your concerns in a professional manner. he or she resolved your concerns. he or she was courteous and listened to your concerns in a professional manner. he or she resolved your concerns.	men you have had an issue or concern to Strongly Agree he or she was available to talk to you. he or she was courteous and listened to your concerns. he or she responded to your concerns in a professional manner. he or she resolved your concerns. 7 39% he or she was available to the or she was courteous and listened to your concerns.	Strongly Agree Strongly Agree 9 8 he or she was available to talk to you. he or she was courteous and listened to your concerns. he or she responded to your concerns in a professional manner. he or she resolved your concerns. he or she was available to talk to you. he or she responded to your concerns in a professional manner. he or she responded to your concerns in a professional manner. he or she resolved your concerns in a professional manner.	Strongly Agree Disagree he or she was available to talk to you. he or she was courteous and listened to your concerns in a professional manner. he or she resolved your concerns. he or she resolved your concerns. he or she resolved your concerns. he or she resolved to your concerns. 7 7 3 39% 39% 17% he or she was courteous and listened to your concerns. he or she resolved your concerns. he or she resolved your concerns. he or she was available to talk to you. he or she was courteous and listened to your concerns. he or she responded to your concerns in a professional manner.	Strongly Agree Disagree Strongly Disagree Disagr	Strongly Agree Disagree Strongly Disagree Don't Know

How strongly do you agree or disagree with each of the following statements? Below are statements related to family engagement. As you respond, please think about your experiences this school year. **Strongly** Strongly Total Agree Disagree **Don't Know Agree** Disagree Responses 29 2 19 0 13 I regularly communicate with (a) parents about their child's 63 30% 46% 3% 0% 21% academic achievements. 20 28 0 14 Parents support me when (b) addressing an academic 63 32% 2% 0% 22% 44% problem with their child. 19 28 6 1 9 Parents support me when (c) addressing a behavior 63 30% 10% 44% 2% 14% problem with their child. 21 29 0 10 Parent input about student (d) learning needs is respected 63 33% 0% 46% 5% 16% and valued at this school. 32 0 15 5 11 Parent input is used to (e) improve instruction at this 63 24% 51% 8% 0% 17% school. I regularly communicate with parents about their 30% 46% 21% (N=63)child's academic achievements. Parents support me when addressing an academic problem 32% 44% 22% (N=63)with their child. Parents support me when addressing a behavior problem 30% 14% (N=63)with their child. Parent input about student learning needs is respected 33% 46% 16% (N=63)and valued at this school. Parent input is used to improve instruction at this 24% 51% 17% (N=63)school. 0% 20% 40% 60% 80% 100%

Strongly Disagree

Don't Know

Strongly Agree

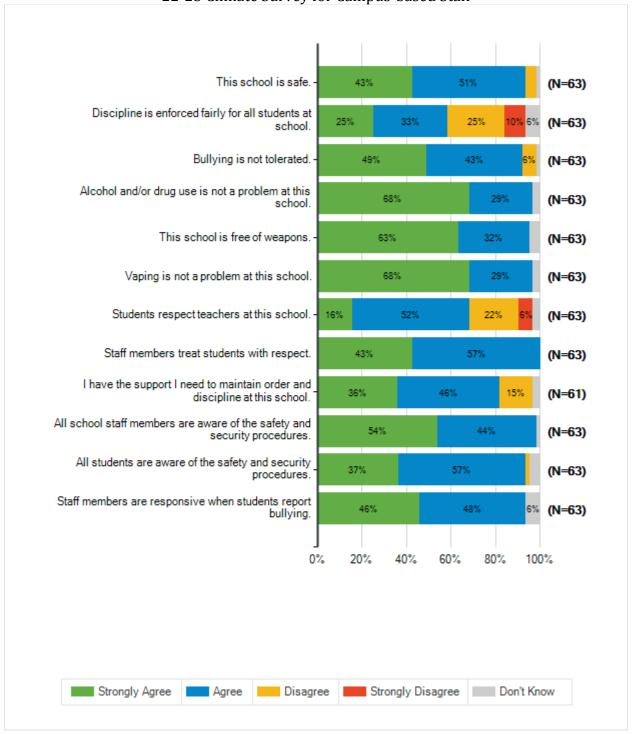
Agree

Disagree

How strongly do you agree or disagree with each of the following statements?

Below are statements related to safety and behavior. As you respond, please think about your experiences this school year.

this	s school year.						
		Strongly Agree	Agree	Disagree	Strongly Disagree	Don't Know	Total Responses
		27	32	3	0	1	
(a)	This school is safe.	43%	51%	5%	0%	2%	63
	Discipline is enforced fairly for	16	21	16	6	4	
(b)	all students at school.	25%	33%	25%	10%	6%	63
		31	27	4	0	1	
(c)	Bullying is not tolerated.	49%	43%	6%	0%	2%	63
	Alcohol and/or drug use is not	43	18	0	0	2	
(d)	Alcohol and/or drug use is not a problem at this school.	68%	29%	0%	0%	3%	63
	This school is free of	40	20	0	0	3	
(e)	weapons.	63%	32%	0%	0%	5%	63
	Vaping is not a problem at	43	18	0	0	2	
(f)	this school.	68%	29%	0%	0%	3%	63
	Students respect teachers at	10	33	14	4	2	
(g)	this school.	16%	52%	22%	6%	3%	63
	Staff members treat students	27	36	0	0	0	
(h)	with respect.	43%	57%	0%	0%	0%	63
	I have the support I need to	22	28	9	0	2	
(i)	maintain order and discipline at this school.	36%	46%	15%	0%	3%	61
	All school staff members are	34	28	0	0	1	
(j)	aware of the safety and security procedures.	54%	44%	0%	0%	2%	63
	All students are aware of the	23	36	1	0	3	
(k)	safety and security procedures.	37%	57%	2%	0%	5%	63
	Staff members are	29	30	0	0	4	
(I)	responsive when students report bullying.	46%	48%	0%	0%	6%	63



How strongly do you agree or disagree with each of the following statements? Below are statements about how your school operates. As you respond, please think about your experiences this school year. **Strongly** Strongly Total Agree Disagree **Don't Know** Disagree **Agree** Responses 25 32 2 0 4 (a) My instructional materials are in good condition. 63 40% 51% 3% 0% 6% 2 5 I have the materials I need — 14 36 6 (b) such as textbooks, computers 63 22% 10% 3% 8% and visual aids — to 57% effectively teach my classes. 37 24 1 0 0 (c) My school is kept clean. 62 60% 0% 39% 2% 0% This school is well-38 22 3 0 0 maintained, with working air (d) conditioning and heat, 63 0% 0% 60% 35% 5% adequate lighting, and wellkept grounds. My instructional materials are in good condition. -40% (N=63)51% I have the materials I need - such as textbooks. computers and visual aids - to effectively teach my 22% (N=63)My school is kept clean. -60% (N=62)This school is well-maintained, with working air conditioning and heat, adequate lighting, and -60% (N=63)well-kept grounds. 0% 20% 40% 60% 80% 100% Agree Strongly Agree Disagree Strongly Disagree Don't Know

How strongly do you agree or disagree with each of the following statements? Below are statements related to faculty relations and support. As you respond, please think about your experiences this school year. **Strongly** Strongly Total Agree Disagree **Don't Know** Disagree **Agree** Responses 30 31 0 0 Collaboration is encouraged (a) among teachers and staff at 62 48% 50% 2% 0% 0% this school. I feel respected and 31 28 3 0 1 (b) supported by the principal 63 and other administrators at 49% 44% 5% 0% 2% this school. 2 27 34 0 0 I feel respected and (c) supported by other teachers 63 43% 0% 54% 3% 0% at this school. 30 25 0 3 (d) I enjoy working at this school. 48% 62 40% 6% 0% 5% Collaboration is encouraged among teachers and staff 48% 50% (N=62)at this school. I feel respected and supported by the principal and 49% (N=63)other administrators at this school. I feel respected and supported by other teachers at 43% (N=63)this school. I enjoy working at this school. 48% 40% (N=62)0% 20% 40% 60% 80% 100%

Strongly Agree

Agree

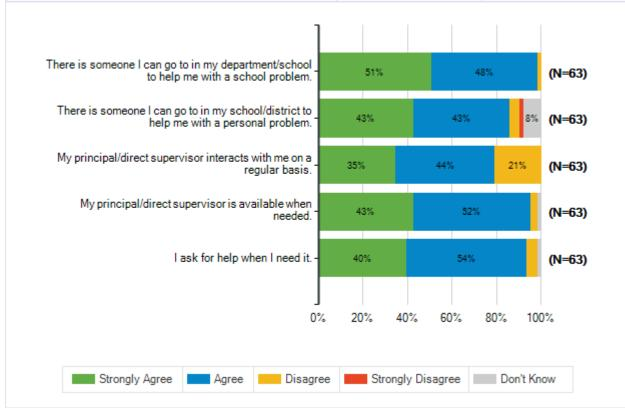
Disagree

Strongly Disagree

Don't Know

How strongly do you agree or disagree with each of the following statements? Below are additional statements about staff support. As you respond, please think about your experiences this school year.

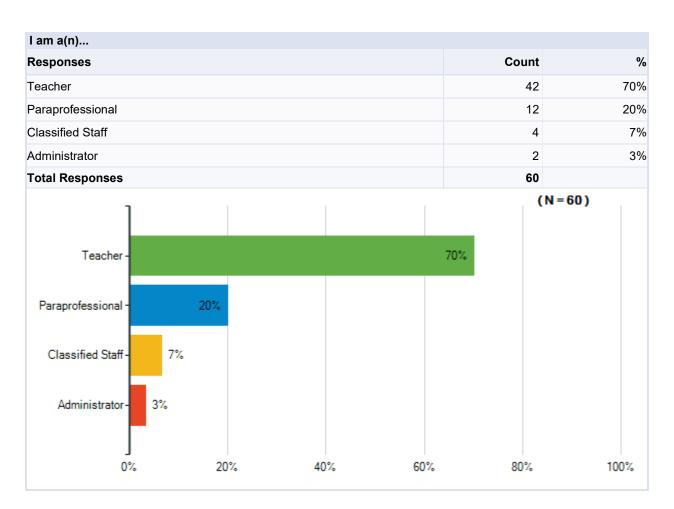
		Strongly Agree	Agree	Disagree	Strongly Disagree	Don't Know	Total Responses
	There is someone I can go to in my department/school to	32	30	1	0	0	
(a)		51%	48%	2%	0%	0%	63
	There is someone I can go to	27	27	3	1	5	
(b)) in my school/district to help me with a personal problem.	43%	43%	5%	2%	8%	63
	My principal/direct supervisor	22	28	13	0	0	
(c)	interacts with me on a regular basis.	35%	44%	21%	0%	0%	63
	My principal/direct aupon/icer	27	33	2	0	1	
(d)	My principal/direct supervisor is available when needed.	43%	52%	3%	0%	2%	63
		25	34	3	0	1	
(e)	I ask for help when I need it.	40%	54%	5%	0%	2%	63



How strongly do you agree or disagree with each of the following statements? Below are additional statements about the professional development you have received throughout your time with Lamar CISD. **Strongly** Strongly Total **Agree** Disagree **Don't Know** Disagree **Agree** Responses 22 7 0 0 34 LCISD offers quality (a) professional development 63 35% 54% 11% 0% 0% opportunities. I have been provided with professional development 26 33 4 0 0 (b) opportunities and/or training to meet the current 63 41% 52% 6% 0% 0% requirements and expectations of my job. 0 2 23 37 1 I feel prepared to meet the 63 needs of my students. 2% 0% 37% 59% 3% 2 18 39 3 1 I am provided resources to (d) meet the needs of my 63 29% 62% 5% 2% 3% students. LCISD offers quality professional development 35% 54% (N=63)opportunities. I have been provided with professional development opportunities and/or training to meet the current-41% 52% (N=63)requirements and expectations of my job. I feel prepared to meet the needs of my students. -37% 59% (N=63)I am provided resources to meet the needs of my 29% 62% (N=63)students. 0% 20% 40% 60% 80% 100% Strongly Agree Disagree Strongly Disagree Don't Know Agree

Overall Perceptions of Equity Thinking about Lamar CISD, how strongly do you agree or disagree with each of the following statements? Strongly Strongly **Total** Agree Disagree **Don't Know** Agree Disagree Responses 21 35 4 0 3 All students have equitable (a) access and opportunity to 63 6% 33% 56% 0% 5% succeed. 3 13 24 6 17 The district distributes (b) resources equitably to all 63 21% 38% 10% 5% 27% schools in the district. The district equitably 23 32 3 0 5 represents students and (c) families of diverse 63 37% 51% 5% 0% 8% backgrounds. 23 32 0 4 (d) The district treats students equitably. 63 37% 51% 6% 0% 6% 20 0 12 28 3 Curriculum materials are 63 culturally diverse. 32% 44% 5% 0% 19% All students have equitable access and opportunity to 33% 56% (N=63)succeed. The district distributes resources equitably to all 21% 10% 27% (N=63)schools in the district. The district equitably represents students and 37% 51% 8% (N=63)families of diverse backgrounds. The district treats students equitably. -37% 51% <mark>6%</mark>6% (N=63)Curriculum materials are culturally diverse. -32% 44% 19% (N=63)0% 20% 40% 60% 80% 100% Strongly Agree Agree Disagree Strongly Disagree Don't Know

Culture and Climate Thinking about your school, how strongly do you agree or disagree with each of the following statements? Strongly Strongly Total Agree Disagree **Don't Know** Agree Disagree Responses School leaders and staff at 30 32 0 0 1 (a) my student's school are welcoming to families of all 63 0% 48% 51% 2% 0% cultures. School leaders and staff at 30 2 0 0 31 my student's school are 63 welcoming to families of all 49% 48% 3% 0% 0% economic backgrounds. School leaders and staff at 31 32 0 0 0 my student's school are welcoming to families of all 63 49% 51% 0% 0% 0% races/ethnicities. School leaders and staff at 31 32 0 0 0 my student's school are welcoming to families of all 63 49% 51% 0% 0% 0% religions. School leaders and staff at 32 31 0 0 0 my student's school are (e) welcoming to families who 63 51% 49% 0% 0% 0% speak languages other than English. School leaders and staff at my student's school are 48% 51% (N=63)welcoming to families of all cultures. School leaders and staff at my student's school are 49% 48% (N=63)welcoming to families of all economic backgrounds. School leaders and staff at my student's school are 49% (N=63)welcoming to families of all races/ethnicities. School leaders and staff at my student's school are 49% 51% (N=63)welcoming to families of all religions. School leaders and staff at my student's school are welcoming to families who speak languages other than -51% 49% (N=63)English. 0% 20% 40% 60% 80% 100% Strongly Agree Agree Disagree Strongly Disagree Don't Know

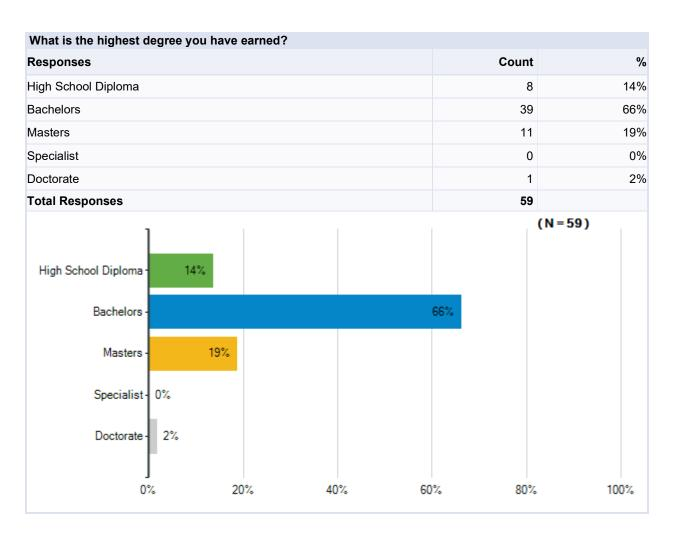


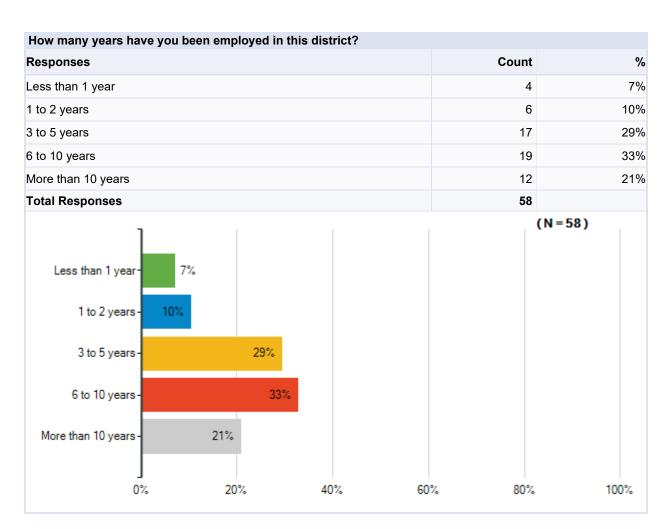
What grade level(s) do y				Count	%
Responses					
Pre-Kindergarten				10	26%
Kindergarten				12	32%
Grade 1				11	29%
Grade 2				13	34%
Grade 3				7	18%
Grade 4				10	26%
Grade 5				8	21%
Grade 6				0	0%
Grade 7				0	0%
Grade 8				0	0%
Grade 9				0	0%
Grade 10				0	0%
Grade 11				0	0%
Grade 12				0	0%
Total Unique Responses				38	
Total Responses				71	
Pre-Kindergarten - Kindergarten - Grade 1 - Grade 2 - Grade 3 - Grade 4 - Grade 5 - Grade 6 - 0% Grade 7 - 0% Grade 8 - 0% Grade 9 - 0% Grade 10 - 0% Grade 11 - 0%	26% 32% 29% 3. 18% 26% 21%	4%		(N	=38)
Grade 12 - 0% 0%	20%	40%	60%	80%	100%

Note: Multiple answers per participant possible. Percentages added may exceed 100 since a participant may select more than one answer for this question.

What subject areas do you teach? Responses			Co	ount	%
Language Arts				25	69%
Mathematics				27	75%
					72%
Science				26	
Social Studies				23	64%
Foreign Languages				1	3%
Art, Music, Other Performing Arts				1	3%
Special Education				4	11%
English Language Learners				12	33%
Physical Education				1	3%
Career/Vocational				0	0%
Not Applicable				1	3%
Other (Please specify)				0	0%
Total Unique Responses				36	
Total Responses				121	
Language Arts Mathematics Science Social Studies Foreign Languages 3% Art, Music, Other Performing Arts Special Education English Language Learners Physical Education Career/Vocational Not Applicable 3% Other (Please specify) 0%	333	2/2	69% 75% 72% 64%	(N=36)	
0%	20%	40%	60%	80%	100%

Note: Multiple answers per participant possible. Percentages added may exceed 100 since a participant may select more than one answer for this question.





Responses				Count	9
Asian				0	0%
Native Hawaiian or Pacific Islander				0	0%
Black or African American				3	5%
Multi-Racial				1	2%
Hispanic or Latino				22	40%
White				29	53%
American Indian and Alaska Native				0	0%
Total Responses				55 (N=5	ε.\
Asian - Native Hawaiian or Pacific Islander - Black or African American- Multi-Racial - Hispanic or Latino - White -		40%	53%		
American Indian and Alaska Native -	0%				